Fitting for bottom-running wooden doors up to 80 kg (176 lbs.), with surface or recess mounted running track. System for sloping ceilings.

Product highlights

Flexibility Two track systems can also be implemented in

sloping ceilings as room dividers

Comfort Smooth running thanks to high-quality ball bearings

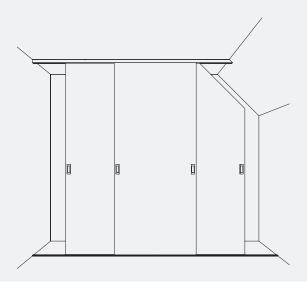
Technical specifications

Max. 80 kg (176 lbs.)

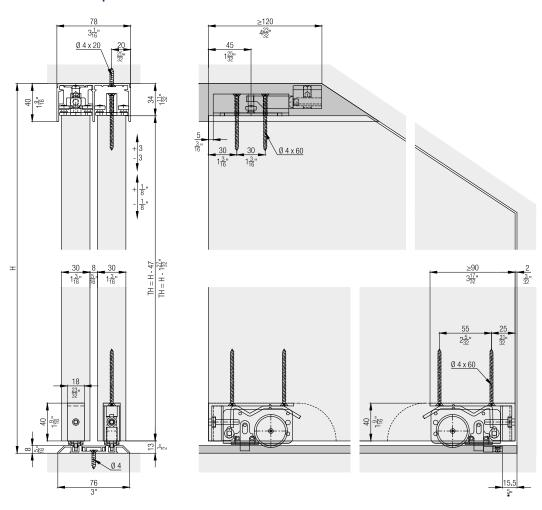
Max. 2400 mm (7' 10 7/16'')

→ Max. 2000 mm (6' 6 3/4'')

→[]← 28–30 mm (1 3/32" to 1 3/16")



Installation examples



Set for 1 wooden door up to 80 kg (176 lbs.)

		No.	
Hawa Divido 80 H, for 1 door			042.3026.075
Set consisting of:		042.3026.075	No.
100000	Running gear, bottom running, steel	2	042.3018.071
	Adapter for wooden door, plastic, anthracite	2	042.3036.001
9	Flat countersunk head chipboard screw, 4x60 mm (5/32"x2 3/8"), steel, zinc-plated	4	600.0000.139
	Stopper to running track Hawa Divido 80, plastic, grey	2	042.3008.071
\Diamond	Soft closing gum, plastic, grey	2	042.0126.001
	Track end piece, plastic, grey	1	042.3046.001
	Set top guide	1	042.3032.172
	Stopper to guide track, plastic, grey	2	042.3012.071

Running tracks (overview on page 535)

		mm (inch)	No.
alı	Running track, aluminum, anodized, flush mounted	6,000 (19' 8 7/32'')	042.3089.600
		cut to size	042.3089.990
	Single running track for 042.3039., aluminum, anodized	2,500 (8' 2 7/16'')	042.3037.250
		3,500 (11' 5 25/32'')	042.3037.350
		6,000 (19' 8 7/32'')	042.3037.600
		cut to size	042.3037.990
	Mounting track for 042.3037., aluminum, anodized	6,000 (19' 8 7/32'')	042.3039.600
		cut to size	042.3039.990
	Single running track, aluminum, anodized, surface mounted	6,000 (19' 8 7/32'')	042.3040.600
		cut to size	042.3040.990
	Double running track, aluminum, anodized, pre-drilled, surface mounted	6,000 (19' 8 7/32'')	042.3041.600
		cut to size	042.3041.990
	Single running track, for glue fixing, aluminum, anodized, surface mounted	6,000 (19' 8 7/32'')	042.3080.600
		cut to size	042.3080.990
	Double running track, aluminum, anodized, pre-drilled, surface mounted	6,000 (19' 8 7/32'')	042.3081.600
		cut to size	042.3081.990
	Clip cover for 042.3039./042.3041./ 042.3081./042.3082., aluminum, anodized	6,000 (19' 8 7/32'')	042.3038.600
		cut to size	042.3038.990

Track end piece set for single running tracks

		No.
	Track-end piece to 042.3089., plastic, gray, 2-piece set	042.3090.081

Guide tracks

	mm (inch)	No.
	2,500 (8' 2 7/16'')	042.3049.250
Single guide track, aluminum, anodized	3,500 (11' 5 25/32'')	042.3049.350
	6,000 (19' 8 7/32'')	042.3049.600
	cut to size	042.3049.990
Double guide track, aluminum, anodized, flush mounting	2,500 (8' 2 7/16'')	042.3011.250
	3,500 (11' 5 25/32'')	042.3011.350
	6,000 (19' 8 7/32'')	042.3011.600
	cut to size	042.3011.990

Wall compensation profiles

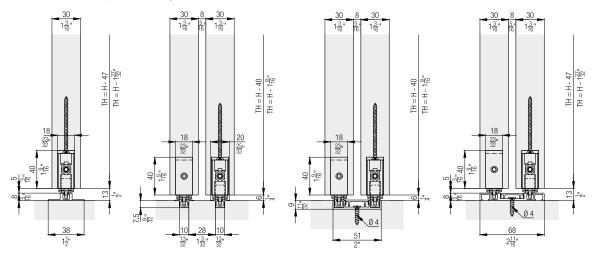
	mm (inch)	No.
Wall compensation profile, with sealing profile gray, aluminum, anodized	2,500 (8' 2 7/16'')	042.3064.071
	3,000	042.3064.072

Intermediate stop (cannot be used in conjunction with soft closing mechanism)

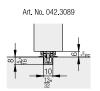
	No.
Intermediate stop, plastic, gray	042.3031.071

Hawa Divido 80 H DS 1

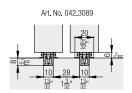
Installation examples running tracks

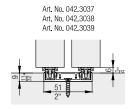


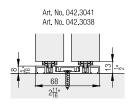
Overview running tracks



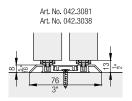




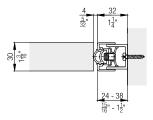








Wall compensation profile



Accessories

- Hawa Divido overview from page 535

Planning/execution

Further information about the product can be found on www.hawa.com.