Fitting for 4 symmetrically opening wooden or metal shutters up to 70 kg (154 lbs.). With screwed on running track. Ceiling or architrave mounting.

Product highlights

Aesthetics Attractive design solution for exciting and

modern façade design

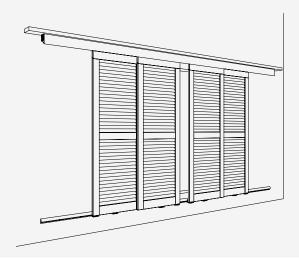
Security The shutters withstand even stormy winds,

both open and closed

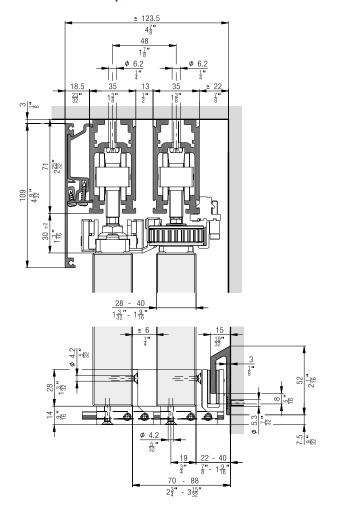
Technical specifications

Мах. 70 kg (154 lbs.) 3200 mm (10' 5 31/32") Max. 600-1000 mm (1' 11 5/8" to 3' 3 3/8") $\stackrel{\longleftarrow}{=}$ (Max. shutter area 3.2 m² (34 ft²)) \rightarrow [\leftarrow

28-40 mm (1 3/32" to 1 9/16")



Installation examples



Set for 4 sliding shutters up to 70 kg (154 lbs.)

	No.
Hawa Frontslide 100 A Symmetric 2+2, for 4 sliding shutters	25126

Set consisting	of:	25126	No.
	Two-wheeled running gear, M10, plastic wheels	8	24552
	Top fixing plate, stainless steel, with hanger bolt M10	8	24564
	Track stop with adjustable retainer	3	24834
	Guide pulley wheel matching with running track Hawa Frontslide 60-140	2	24793
9	Guide pulley wheel, with fixing plate, long	2	20139
	Guide pulley wheel, with fixing plate, short	2	20140
	Driver counter-plate, wide	2	20246
	Driver, wide	2	20141
	Driver, laterally adjustable for manual systems	1	20353
	Toothed belt lock for manual systems	1	20352
	Toothed belt clamp	2	25059
	Toothed belt, 2.7 m (8'10 5/16"), fibre glass reinforced, black	2	20208

Toothed belt Toothed belt length calculation: 2 x system width

		No.
	Toothed belt, 5 m (16' 4 27/32"), fibre glass reinforced, black	19667
	Toothed belt, 8 m (26' 2 31/32''), fibre glass reinforced, black	19682
	Toothed belt, 10 m (32' 9 11/16''), fibre glass reinforced, black	19668
	Toothed belt, 15 m (49' 2 9/16"), fibre glass reinforced, black	20370
	Toothed belt, 50 m (164' 1/2"), fibre glass reinforced, black	19669

Running tracks

	mm (inch)	No.
Running track, aluminum, anodized, pre-drilled	3500 (11' 5 25/32'')	24840
	6000 (19' 8 7/32'')	24797
	cut to size	24798

Connecting pins for running tracks

	No.
Connecting bolts, 6-piece set	17221

Guide tracks

	mm (inch)	No.
Guide track, aluminum, anodized,	6000 (19' 8 7/32'')	24460
pre-drilled	cut to size	24462

Panels

		mm (inch)	No.
		3500 (11' 5 25/32'')	24845
	Cover panel, aluminum, anodized	6000 (19' 8 7/32'')	24808
		cut to size	24809
	Cover panel, aluminum	6000 (19' 8 7/32'')	24810
		cut to size	24811

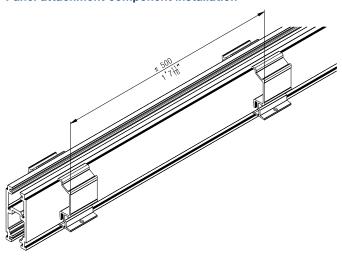
Panel attachment components

		No.
and the second	Parts for fitting running track cover, at least every 500 mm (1' 7 11/16"), 5-piece set	24767

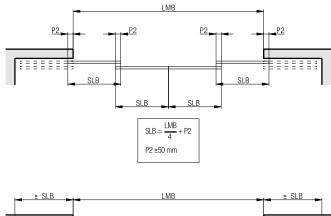
Guides


	No.
Floor guide unit, short, for guide track	24543
Floor guide unit, long, for guide track	24544
Guide slider, for screw fixing	24542

Panel attachment component installation



Sliding shutter width calculations





AB = System width

LMB = Inside clearance

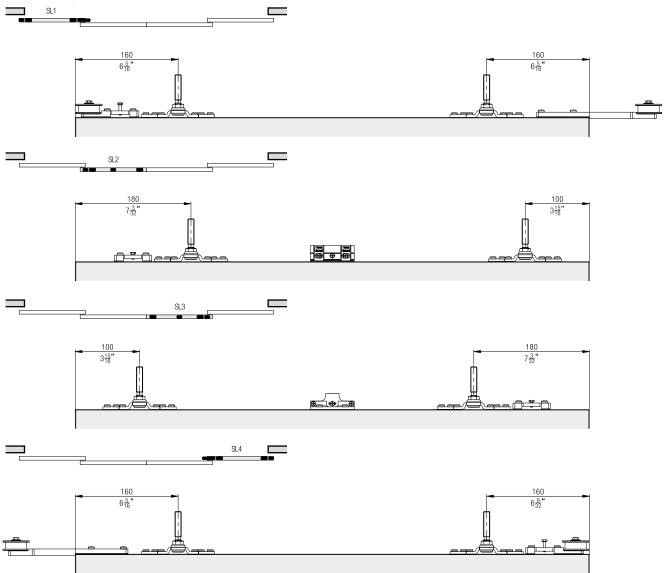
SLB = Sliding shutter width

P = Sliding shutter overlap

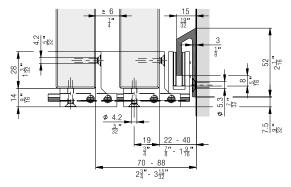
LS = Running track

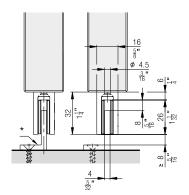
FS = Guide track

Suspension points

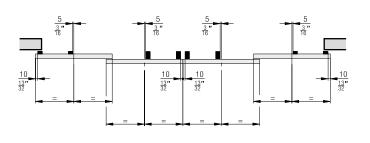


Guides





* to be provided by customer





Accessories

- Sliding shutter bolts from page 190

Planning/execution

- Corrosion resistance class 4 in accordance with EN 1670 (very good resistance)
- Wind resistance class overview from page 198

Further information about the product can be found on www.hawa.com.