Automated fitting with SMI interface for wooden or metal shutters up to 60 kg (132 lbs.), with screwed on running track. Ceiling or architrave mounting. Optionally with angled profile for wall mounting.

# **Product highlights**

Comfort Automated system with building control interface

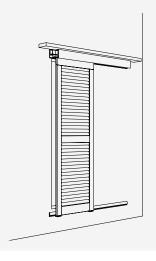
Optimized individual use of daylight

Security Extremely robust sliding shutter that has been tested

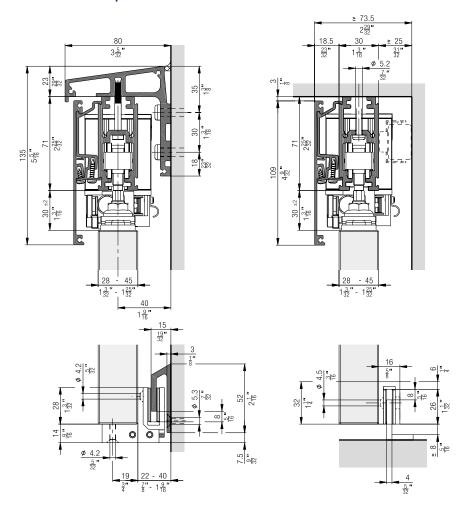
for 100,000 cycles

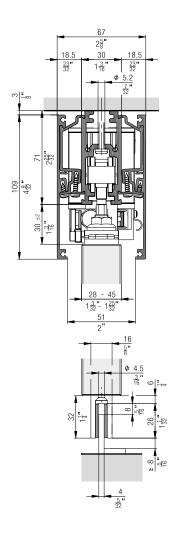
High resistance to wind and corrosion

## **Technical specifications**



#### **Installation examples**





#### Set for 1 sliding shutter up to 60 kg (132 lbs.)

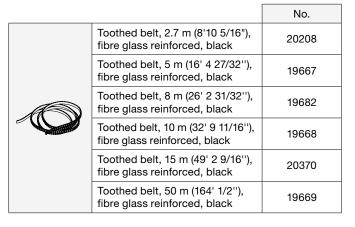
			No.
Hawa Frontslide	60 Matic, for 1 sliding shutter		25132
Set consisting	of:	25132	No.
	Two-wheeled running gear, M8, plastic wheels	2	17119
	Top fixing plate, with suspension bolt M8, stainless steel	2	24562

#### **Set Motronic 60 SMI**

	No.
Hawa Motronic 60 SMI for Hawa Frontslide 60 Matic, incl. control unit, toothed belt lock and pulley wheel	30520

Set consisting	of:	30520	No.
6.29	Hawa Motronic 60 SMI with integrated control and connecting cable with a premounted Wieland plug	1	30298
	Wieland connector for Hawa Motronic 60/100/140 SMI	1	30277
	Pulley wheel for automatic mechanism	1	24792
	Toothed belt lock	1	19654
	End stop, aluminum	2	24786

# Toothed belt length calculation: 2 x system width



# **Running tracks**

		mm (inch)	No.
		3500 (11' 5 25/32'')	24839
	Running track, aluminum, anodized, pre-drilled	6000 (19' 8 7/32'')	24795
	pro dimod	cut to size	24796

## **Guide tracks**

	mm (inch)	No.
Guide track, aluminum, anodized,	6000 (19' 8 7/32'')	24460
pre-drilled	cut to size	24462

# Angled profile for 1 sliding level

		mm (inch)	No.
	Angled profile for one sliding level,	6000 (19' 8 7/32'')	21378
	aluminum, anodized, pre-drilled	cut to size	21379
	Angled profile for one sliding level,	6000 (19' 8 7/32'')	21380
	aluminum, pre-drilled	cut to size	21381

## Connecting pins for running tracks and angled profiles

	No.
Connecting bolts, 6-piece set	17221

# Mounting screws for angled profiles The special mounting screw must be used for optimum attachment of the running track to the angled support profile.

	No.
Special fixing screws, for securing running track to angled profile support, 10-piece set (3 pieces per meter)	19774

## **Spacer profiles**

		mm (inch)	No.
	Spacer profile for angled profile	6000 (19' 8 7/32'')	19724
	support, aluminum, anodized	cut to size	19727

## **Panels**

		mm (inch)	No.
		3500 (11' 5 25/32'')	24845
	Cover panel, aluminum, anodized	6000 (19' 8 7/32'')	24808
		cut to size	24809
	Cover panel,	6000 (19' 8 7/32'')	24810
	aluminum	cut to size	24811

# Panel attachment components

	No.
Parts for fitting running track cover, at least every 500 mm (1' 7 11/16"), 5-piece set	24767

## **Guides**

	No.
Floor guide unit, short, for guide track	24543
Floor guide unit, long, for guide track	24544
Guide slider, for screw fixing	24542

## Start-up box

		No.
	Commissioning box	23789
6D)	SMI adapter for commissioning box	30363

## **Accessories**

		No.
46466400	Front cover plates, ceiling mounting, aluminum, anodized, 1 pair	24573
	Front cover plates, ceiling mounting, aluminum, 1 pair	24575
	Front cover plates, wall mounting without spacer profile, aluminum, anodized, 1 pair	24577
	Front cover plates, wall mounting without spacer profile, aluminum, 1 pair	24580
344446	Front cover plates, wall mounting with spacer profile, aluminum, anodized, 1 pair	24583
	Front cover plates, wall mounting with spacer profile, aluminum, 1 pair	24586

#### **Technical data Hawa Motronic 60 SMI**

Drive with integrated controller, with SMI 3.0 BF interface, CE tested

Feed: 100 – 240 VAC, 50/60 Hz, 30 W

Max. preliminary fusing: 16 A
Overvoltage category: II
Degree of protection: I

Temperature range: -20° C to +60° C

Contamination level: 1
IP protection level: IP 54
Max. speed: 100 mm/s
Max. drive power: 100 N

(with internal overload protection)

Switch elements: Customer-provided Mains isolation device: Customer-provided

## Type plate

# Hawa Motronic 60

 Artikel-Nr.
 30298

 Kontakt
 www.hawa.com

 Charge
 20ZZ/YYYYYY

 Key-ID
 0016XXXXXXX, Bj: 20ZZ

Antriebskraft max. 100 N, IP54 100–240 VAC, 50/60 Hz, 30 W Geschwindigkeit max. 10 cm/s Betriebstemp. -20 °C bis +60 °C

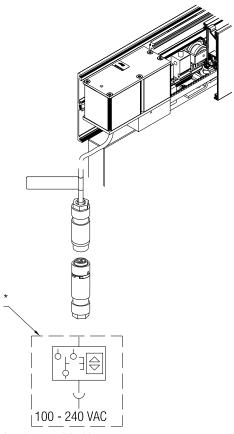


Hawa

|+ →

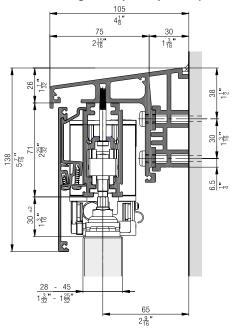
#### Actuation and operation of the system

The system can be operated with normal commercial sun blind switches.

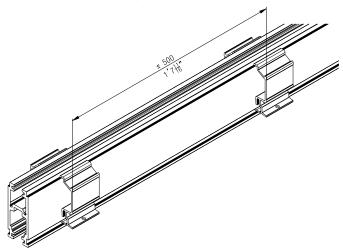


<sup>\*</sup> to be provided by customer

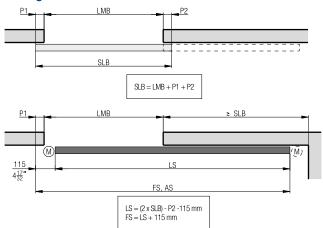
#### Wall mounting with spacer profile (weatherboard)



## Panel attachment component installation



## Sliding shutter width calculations



AB = System width

LMB = Inside clearance

SLB = Sliding shutter width

P = Sliding shutter overlap

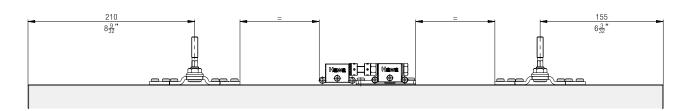
LS = Running track

FS = Guide track

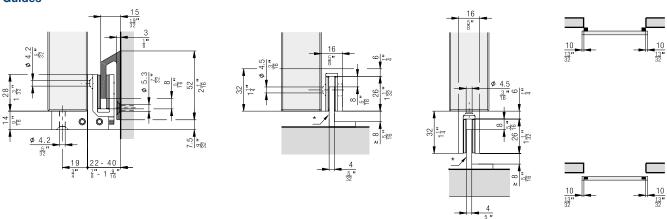
M = Minimum space for drive unit

## **Suspension points**





## Guides



\* to be provided by customer

#### Planning/execution

- Corrosion resistance class 4 in accordance with EN 1670 (very good resistance)
- Wind resistance class overview from page 198

Further information about the product can be found on www.hawa.com.