Ш

≥190 715"

Щ

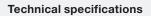
Д

Ø3x3 ≥121

 $4\frac{3}{4}$ 

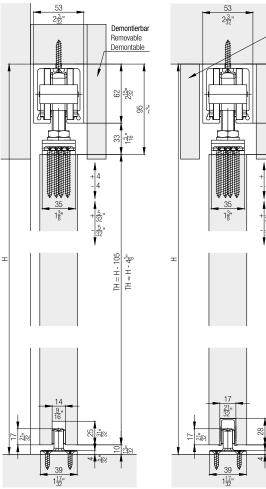
# Fitting for top-running wooden doors up to 160 kg (352 lbs.), with surface mounted running track.Ceiling mounting.

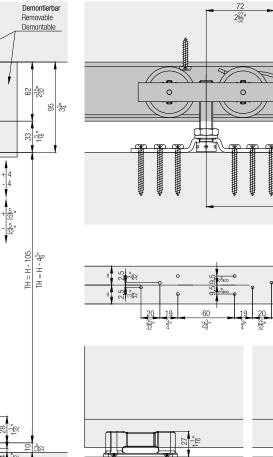
Product highlights	
Comfort	High quality, long-lasting friction bearing for quiet, smooth running, even with heavier weights
Flexibility	Steel suspension bracket for screw fixing or welding



$\overline{\mathbb{N}}$	Max.	160 kg (352 lbs.)
$\stackrel{\wedge}{\downarrow}$	Max.	4000 mm (13'1 15/32'')
$\stackrel{\leftarrow}{=}$	Max.	3000 mm (9'10 1/8'')
$\rightarrow \left] \leftarrow \right.$		35–80 mm (1 3/8" to 3 5/32")

## Installation examples





78  $3\frac{1}{16}$ 

117



## Set for 1 wooden door up to 160 kg (352 lbs.)

				No.
Hawa Junior 160 A, for 1 door		11703		
Hawa Junior 160 A, with 2 track stoppers, for 1 door		26043		
Set consisting	of:	11703	26043	No.
Ċ	Running gear, 2-wheeled, M14, plastic wheels	2	2	10416
ST STATE	Stopper, with adjustable retention spring	1	2	10639
<b>FITTINI</b>	Top fixing plate, with suspension bolt M14 and fixing screws	2	2	10478
	Bottom guide, zero tolerance, groove width 14 mm (9/16"), plastic	1	1	14711
Ì	Rubber buffer, 29x11 mm (1 5/32"x7/16"), for screw fixing	1	1	13114

## **Running tracks**

	mm (inch)	No.
Running track, aluminum, anodized, pre-drilled	3,000 (9' 10 1/8 '')	24608
	4,000 (13' 1 15/32'')	24607
	5,000 (16' 4 27/32'')	24606
	6,000 (19' 8 7/32'')	24605
	cut to size	24609

#### **Guide tracks**

	mm (inch)	No.
Guide track, for groove mounting, plastic, 5-piece set	3,000 (9' 10 1/8 '')	14963

#### Accessories

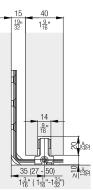
- Hawa Junior bottom guides for wall mounting from page 508
- Lock solutions from page 511
- General accessories from page 518

#### Accessories

	No.
Bottom door stopper, with centering, stainless steel look	21473
Bottom door stopper, with centering, chrome-plated, matt	20773
Connecting pins to profiles, 2-piece set	21347

## Hawa Confort 160

The convenient solution to an old problem. Inadequate fastening options in brittle sub-floors or in the area of floor heating. This bottom guide is mounted on the wall.



## Planning/execution

Further information about the product can be found on www.hawa.com.